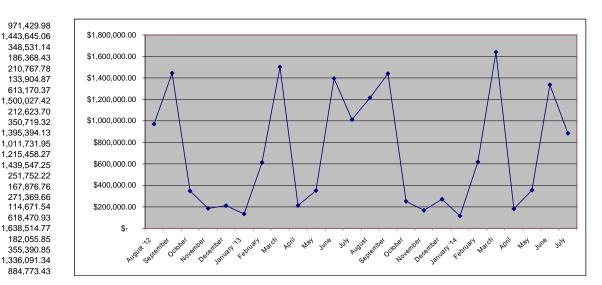
Monthly Balances Twenty-Four Month Report Ending July 31, 2014

Revenues: August '12 971,429.98 \$ September 1.443.645.06 348 531 14 October 186,368.43 November December 210.767.78 January '13 133.904.87 February 613,170.37 March 1,500,027.42 April 212,623.70 May 350,719.32 June 1,395,394.13 1,011,731.95 July August 1,215,458.27 September 1,439,547.25 251,752.22 October 167,876.76 November December 271,369.66 January '14 114,671.54 February 618,470.93 March 1,638,514.77 182,055.85 April May 355,390.85

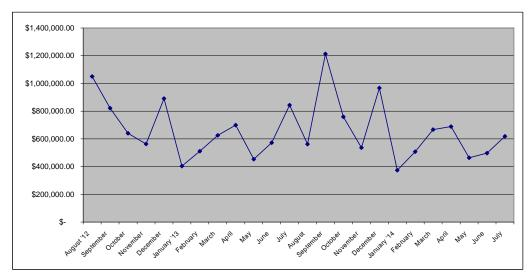


Expenditures: August '12 \$ 1,050,757.61 September 822,204.78

June

July

822,204.78 September 640 848 95 October November 562.824.12 December 890.807.56 January '13 403.960.23 February 511,639.92 March 625,732.18 April 699,078.15 May 453,269.08 June 572,575.54 July 843,260.79 August 561,595.82 September 1,213,444.78 759,069.45 October 537,118.03 November December 966,762.10 373,537.32 January '14 508,339.87 February 667,678.88 March 688.993.82 April May 463.888.78 497.440.56 June 619.045.67 July

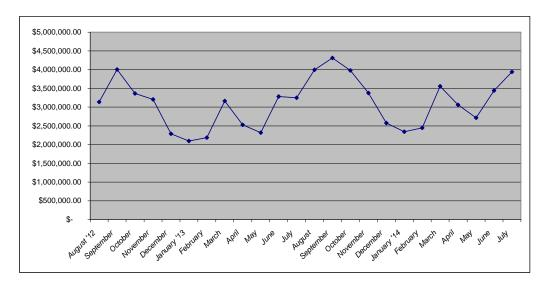


Cash:

June

July

August '12 \$ 3,136,360.88 September 4,005,045.86 October 3,365,577.95 November 3,207,675.38 2,287,091.02 December 2,096,860.82 January '13 February 2,185,811.83 March 3,162,812.12 April 2,528,478.68 Mav 2,317,968.68 3,284,648.02 June 3,249,435.88 July 3,997,456.03 August 4.313.510.60 September October 3.978.467.90 3,375,378.24 November December 2.573.599.63 January '14 2,345,482.43 February 2,447,316.82 March 3.557.926.77 April 3.060.401.84 May 2,713,854.86



12-Month Average Cash \$ 3,312,282

3,443,050.69

3,940,938.89