Police Pension Board Report 2.2

-Pension Report 2.2

-Investment Report 2.2a

Barrington Hills Police Pension Fund

Monthly Financial Report

For the Month Ended August 31, 2015

Prepared by:

Lauterbach & Amen, LLP

Barrington Hills Police Pension Fund

Table of Contents

	Starting
	on
	Page
Accountant's Compilation Report	1-1
Financial Statements	
Statement of Net Position - Modified Cash Basis	2-1
Statement of Changes in Net Position - Modified Cash Basis	2-2
Other Supplementary Information	
Cash and Investments - Pie Chart	3-1
Cash Analysis Report	4-1
Cash Analysis Report - Graph	5-1
Revenue Report	6-1
Expenses - Bar Chart	7-1
Expense Report	8-1
Member Contribution Report	9-1
Payroll Journal	10-1
Quarterly Vendor Check Report	11-1



September 8, 2015

Members of the Pension Board of Trustees Barrington Hills Police Pension Fund Barrington Hills, IL 60010-5102

We have compiled the accompanying modified cash basis statement of net position of the Barrington Hills Police Pension Fund as of August 31, 2015 and the related modified cash basis statement of changes in net position for the eight months then ended, and the accompanying other supplementary information as referred to in the table of contents. We have not audited or reviewed the accompanying financial statements and other supplementary information and, accordingly, do not express an opinion or provide any assurance about whether the financial statements and other supplementary information are in accordance with the modified cash basis of accounting.

Management is responsible for the preparation and fair presentation of the financial statements and other supplementary information in accordance with the modified cash basis of accounting and for designing, implementing, and maintaining internal controls relevant to the preparation and fair presentation of the financial statements and other supplementary information.

Our responsibility is to conduct the compilation in accordance with Statements for Standards and Review Services issued by the American Institute of Certified Public Accountants. The objective of a compilation is to assist the management in presenting financial information in the form of financial statements and other supplementary information without undertaking to obtain or provide any assurance that there are no material modifications that should be made to the financial statements and other supplementary information.

Management has elected to omit substantially all of the disclosures, Management Discussion and Analysis (MD&A), and Required Supplementary Information (RSI) required by the modified cash basis of accounting. If the omitted disclosures were included in the financial statements and other supplementary information, they might influence the user's conclusions about the Pension Fund's assets, liabilities, fund balance, revenues and expenses. Accordingly, these financial statements and other supplementary information are not designed for those who are not informed about such matters.

We are not independent with respect to the Barrington Hills Police Pension Fund.

Cordially,

Lauterbach & amen, LLP

Lauterbach & Amen, LLP



Barrington Hills Police Pension Fund Statement of Net Position - Modified Cash Basis As of August 31, 2015

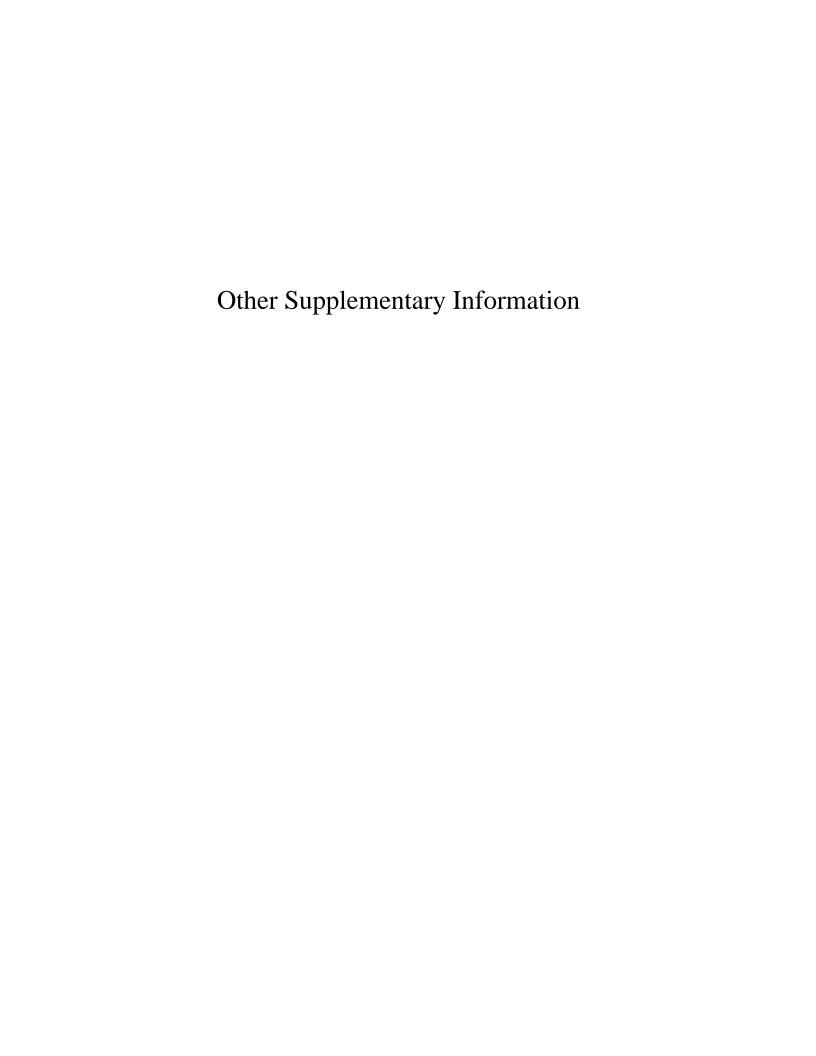
Assets

Cash and Cash Equivalents	\$ 189,730.08
Investments, at Fair Value	
Money Market Mutual Funds	86,390.03
Fixed Income	4,438,866.79
Mutual Funds	3,461,675.23
Total Cash and Investments	8,176,662.13
Accrued Interest	16,226.98
Due from Municipality	18,959.51
Prepaids	2,960.75_
Total Assets	8,214,809.37
Liabilities	
Expenses Due/Unpaid	10,295.93
Total Liabilities	10,295.93
Net Position Held in Trust for Pension Benefits	8,204,513.44

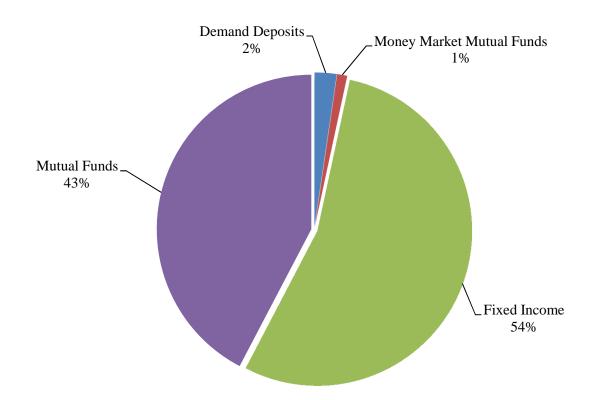
Barrington Hills Police Pension Fund Statement of Changes in Net Position - Modified Cash Basis For the Eight Months Ended August 31, 2015

Additions

Contributions - Employer Contributions - Employee Total Contributions	\$ 445,125.83 103,319.78 548,445.61
Investment Income	
Interest and Dividends Earned	69,680.13
Net Change in Fair Value	(110,672.68)
Total Investment Income	(40,992.55)
Less: Investment Expense	(17,603.79)
Net Investment Income	(58,596.34)
Total Additions	489,849.27
Deductions	
Administration	22,237.97
Benefits and Refunds	
Benefits	273,785.92
Refunds	0.00
Total Deductions	296,023.89
Change in Position	193,825.38
Net Position Held in Trust for Pension Benefits Beginning of Year	8,010,688.06
End of Period	8,204,513.44



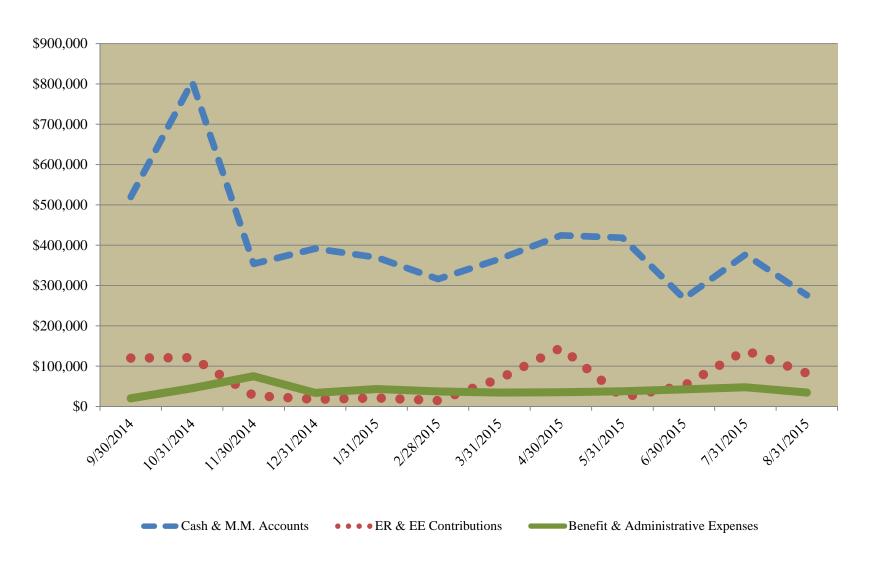
Barrington Hills Police Pension Fund Cash and Investments



Barrington Hills Police Pension Fund Cash Analysis Report For the Twelve Periods Ending August 31, 2015

Financial Institu	<u>itions</u>	9/30/14 <u>Balance</u>	10/31/14 Balance	11/30/14 Balance	12/31/14 Balance	1/31/15 Balance	2/28/15 Balance	3/31/15 Balance	4/30/15 Balance	5/31/15 Balance	6/30/15 Balance	7/31/15 <u>Balance</u>	8/31/15 Balance
CK - Harris Bank	#321-494-7	17,000	10,000	10,000	10,000	11,750	8,805	9,585	8,845	8,568	9,585	9,727	9,585
CK - Illinois Funds	#151600005	213,214	189,381	104,983	103,862	80,032	58,159	37,886	72,405	180,496	110,663	240,341	173,740
CK - Illinois Funds Reco	nciling Items	7,141	114,285	20,553	6,025	6,349	8,597	62,509	139,332	16,777	45,010	6,504	6,405
		237,355	313,666	135,536	119,888	98,131	75,560	109,980	220,581	205,842	165,258	256,572	189,730
MM - Charles Schwab	#7469-8825	197,608	407,149	138,206	152,124	152,124	158,358	171,718	172,843	181,680	70,260	70,260	36,137
MM - Charles Schwab	#1225-7340	84,806	84,806	80,392	119,738	119,738	82,407	84,323	31,283	31,283	32,516	50,253	50,253
		282,415	491,956	218,598	271,862	271,862	240,765	256,041	204,125	212,963	102,776	120,513	86,390
Totals		519,770	805,622	354,134	391,750	369,993	316,326	366,020	424,707	418,805	268,034	377,085	276,120
Totals		319,770	003,022	33 1,13 1	371,750	307,773	310,320	300,020	121,707	110,005	200,031	377,003	270,120
Contributio	<u>ns</u>												
Current Tax - Village		105,913	107,144	14,242	5,818	8,763	2,297	56,358	132,734	10,558	38,144	126,292	69,980
Contributions - Current Y	Year	14,283	14,506	12,899	12,252	12,649	12,600	12,699	13,244	12,519	13,891	12,909	12,810
		120,195	121,649	27,142	18,070	21,412	14,896	69,057	145,978	23,077	52,035	139,201	82,790
Expenses													
Benefits	•	20,188	20,188	30,915	33,720	34,223	34,223	34,223	34,223	34,223	34,223	34,223	34,223
Refunds/Transfers of Ser	vice	· -	· -	44,359	· -	-	-	-	-	-	-	· -	· -
Administration		-	25,153	-	-	8,946	3,245	415	1,155	3,597	8,399	13,671	415
		20,188	45,341	75,273	33,720	43,169	37,468	34,638	35,378	37,820	42,622	47,894	34,638
m . 10 . 11 . 1	5	100.000	76.200	(40.102)	(1 7 6 (0)	(01.555)	(22.552)	24.410	110.600	(1.4.5.10)	0.412	01.200	40.153
Total Contributions less l	Expenses	100,008	76,308	(48,132)	(15,649)	(21,757)	(22,572)	34,418	110,600	(14,743)	9,413	91,308	48,152

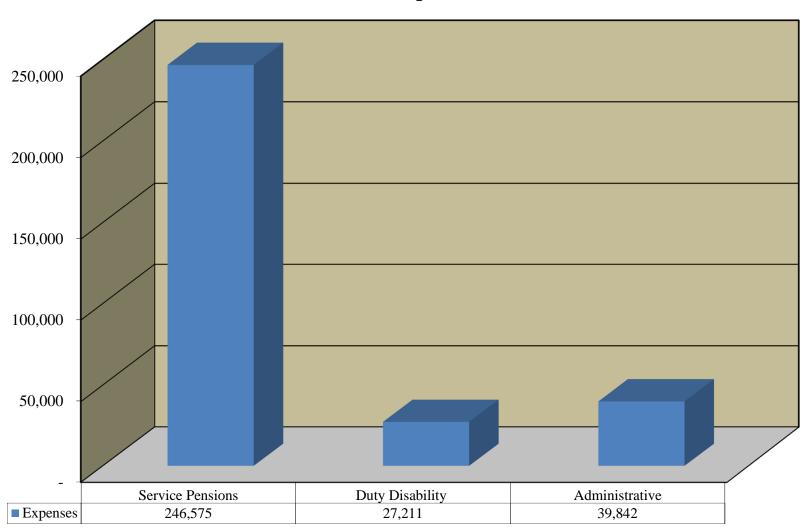
Barrington Hills Police Pension Fund Cash Analysis Summary



Barrington Hills Police Pension Fund Revenue Report as of August 31, 2015

	Received this Month	Received this Year
Revenues		
Municipal and Member Contributions		
Municipal Contributions		
41-210-00 - Current Tax - Village	69,979.69	445,125.83
-	69,979.69	445,125.83
Member Contributions		
41-410-00 - Contributions - Current Year	12,810.06	103,319.78
	12,810.06	103,319.78
Total Municipal and Member Contributions	82,789.75	548,445.61
<u>Investment Income</u>		
Interest and Dividends		
43-103-01 - CK - Illinois Funds #1-516-0000-5798	6.69	24.51
43-252-01 - Fixed Income - Schwab #7469-8825	6,234.38	49,708.14
43-550-03 - Equity - Schwab #1225-7340	0.00	20,886.62
	6,241.07	70,619.27
Gains and Losses	(0.020.47)	(0.122.70)
44-252-01 - GL - Fixed Income - Schwab #7469-8825 44-550-03 - GL - Equity - Schwab #1225-7340	(9,038.47) (235,674.83)	(9,133.70) (101,538.98)
44-330-03 - GL - Equity - Schwab #1223-7340	(244,713.30)	(110,672.68)
Other Income	(244,713.30)	(110,072.00)
45-200-00 - Accrued Interest	(2,632.47)	(939.14)
49-000-01 - Other Income	0.00	0.00
	(2,632.47)	(939.14)
Total Investment Income	(241,104.70)	(40,992.55)
Total Revenues	(158,314.95)	507,453.06

Barrington Hills Police Pension Fund Expenses



Barrington Hills Police Pension Fund Expense Report as of August 31, 2015

	Expended this Month	Expended this Year
<u>Expenses</u>		
Pensions and Benefits 51-020-00 - Service Pensions 51-030-00 - Non-Duty Disability Pensions 51-040-00 - Duty Disability Pensions 51-050-00 - Occupational Disease Pensions 51-060-00 - Surviving Spouse Pensions 51-070-00 - Children's Pensions 51-080-00 - Parent's Pensions 51-090-00 - Handicapped Annuitant Pensions 51-100-00 - Refund of Contributions 51-110-00 - Transfers to Other Pensions	30,821.90 0.00 3,401.34 0.00 0.00 0.00 0.00 0.00 0.00 0.00 34,223.24	246,575.20 0.00 27,210.72 0.00 0.00 0.00 0.00 0.00 0.00 0.00 273,785.92
Administrative		
Professional Services 52-170-01 - Actuarial Services 52-170-03 - Accounting & Bookkeeping Services 52-170-04 - Medical Services 52-170-05 - Legal Services	0.00 415.00 0.00 0.00 415.00	3,500.00 6,425.00 1,200.00 7,781.29 18,906.29
Investment 52-190-01 - Investment Manager/Advisor Fees	0.00	17,603.79 17,603.79
Other Expense 52-290-25 - Conference/Seminar Fees 52-290-34 - IDOI Filing Fee Expense	0.00 0.00 0.00	1,900.00 1,431.68 3,331.68
Total Administrative	415.00	39,841.76
Total Expenses	34,638.24	313,627.68

Barrington Hills Police Pension Fund Member Contribution Report As of Month Ended August 31, 2015

	Thru Prior Fiscal	Current Fiscal	Service		Total
Name	Year	Year	Purchase	Refunds	Contributions
Baird, Brian D. Borck, Todd M.	\$ 86,609.27 100,881.66	5,914.06 6,929.92		0.00 0.00	92,523.33 107,811.58
Caputo, Dominic V.	119,350.27	6,112.26	0.00	0.00	125,462.53
Colditz, Joseph S.	114,731.91	7,465.60	0.00	0.00	122,197.51
Currie, Jason D.	37,763.63	5,963.61	0.00	0.00	43,727.24
Deutschle, Gary	66,547.92	5,684.58	0.00	0.00	72,232.50
Hensler, Jeremy J.	71,299.88	6,013.16	0.00	0.00	77,313.04
Johnson, Mark E.	55,945.60	5,963.61	0.00	0.00	61,909.21
Kann, David M.	101,451.59	6,929.92	0.00	0.00	108,381.51
McKinney, Patrick J.	71,537.01	6,013.16	0.00	0.00	77,550.17
Parada, Sabas	63,362.32	5,963.61	0.00	0.00	69,325.93
Riedel, Ronald W.	108,626.82	6,929.92	0.00	0.00	115,556.74
Ruffin, Ronald L.	69,522.87	6,013.16	0.00	0.00	75,536.03
Semelsberger, Richard W.	136,950.08	8,126.20	0.00	0.00	145,076.28
Stokes, Erik E.	99,368.20	6,037.93	0.00	0.00	105,406.13
Underwood, Curt A.	117,021.59	7,259.08	0.00	0.00	124,280.67
Total	1,420,970.62	103,319.78	0.00	0.00	1,524,290.40

Multiple Batch Report

Check Date

8/31/2015 1

SSN	Family ID	Employee Name Alt Payee Name	ACH Check#	Net Amount	Member Gross	Federal Tax
Duty Disabili	ty					
***-**1358						
	100511	Fernandez, Alexander	✓ 0	\$3,401.34	\$3,401.34	\$0.00
			***-**1358 Subtotal:	\$3,401.34	\$3,401.34	\$0.00
			Duty Disability Subtotal:	\$3,401.34	\$3,401.34	\$0.00
<u>Service</u>						
***-**1074						
	100513	Gallagher, Michael B.	✓ 0	\$4,646.78	\$5,602.83	\$956.05
			***-**1074 Subtotal:	\$4,646.78	\$5,602.83	\$956.05
***-**2873						
	103734	Hammelmann, Gary A.	✓ 0	\$4,952.94	\$5,610.08	\$657.14
			***-**2873 Subtotal:	\$4,952.94	\$5,610.08	\$657.14
***-**1667						
	103733	Murphy, Michael N.	✓ 0	\$6,821.46	\$7,921.67	\$1,100.21
			***-**1667 Subtotal:	\$6,821.46	\$7,921.67	\$1,100.21
***-**6816						
	100512	Prinner, Terry L.	✓ 0	\$4,655.12	\$5,200.88	\$545.76
			***-**6816 Subtotal:	\$4,655.12	\$5,200.88	\$545.76
***-**0193						
	100510	Schuld, Alfred W.	✓ 0	\$5,597.85	\$6,486.44	\$888.59
			***-**0193 Subtotal:	\$5,597.85	\$6,486.44	\$888.59

Multiple Batch Report

Check Date

8/31/2015 1

SSN	Family ID	Employee Name Alt Payee Name	ACH Check#	Net Amount	Member Gross	Federal Tax
			Service Subtotal	: \$26,674.15	\$30,821.90	\$4,147.75
Totals						
ACH Flag	Payments	Net Payment Total	Gross			Federal Tax
Yes	6	\$30,075.49	\$34,223.24			\$4,147.75
No	0	\$0.00	\$0.00			\$0.00
Grand Total	6	\$30,075.49	\$34,223.24			\$4,147.75

Barrington Hills Police Pension Fund Vendor Checks Report

Page 1

Vendor Name		Chk. No.	Check Date	Amount	
WALL & ASSOCIATES Account No. 52-190-01	Description MGMT FEES 1Q15	30039	06/04/15 Amount 5,910.98	5,910.98	Electronic
			Subtotal	5,910.98	
ROBBINS SCHWARTZ NIC Account No. 52-170-05 52-170-05	Description INV#261011 LEGAL BOARD GOVERNAN	NCE	06/12/15 Amount 0.00 600.00 1,472.60	2,072.60	Electronic
			Subtotal	2,072.60	
LAUTERBACH & AMEN, L Account No. 52-170-03 52-170-03	Description INV#10890 05/15 AC		06/22/15 Amount 370.00 45.00	415.00	Electronic
			Subtotal	415.00	
CHRIS KRZYSKO* Account No. 52-290-25		30042 NING	07/20/15 Amount 850.00	850.00	
			Subtotal	850.00	
LAUTERBACH & AMEN, L Account No. 52-170-01 52-170-03 52-170-03 52-170-03	Description INV#10787 FYE14 A0 INV#10787 GASB 676 INV#11349 06/15 AC	/68 CTG SVC YROLL	07/29/15 Amount 0.00 1,750.00 370.00 45.00 1,150.00	3,315.00	Electronic
			Subtotal	3,315.00	
KEVIN TU Account No. 52-170-04	<u>-</u>	30044 NDEZ,A	07/30/15 Amount 600.00	600.00	
			Subtotal	600.00	
IPPFA Account No. 52-290-25	Description 2015 CTP 15-2 REG F	30045 PANOS,G	07/31/15 Amount 750.00	750.00	Electronic
ROBBINS SCHWARTZ NIC Account No. 52-170-05 52-170-05 52-170-05 52-170-05 WALL & ASSOCIATES	Description INV#262438 LEGAL BOARD GOVERNAN BOARD GOVERNAN	NCE NCE PAST DUE	07/31/15 Amount 0.00 300.00 1,492.35 0.00 350.00	2,142.35 6,013.22	Electronic Electronic
"ALL & ASSOCIATES		300 4 /	07/31/13	0,013.22	Electi offic

All Checkbooks 06/01/15-08/31/15

Barrington Hills Police Pension Fund Vendor Checks Report

BARHILLSPOL

Page 2

Vendor Name		Chk. No.	Check Date	Amount	
Account No. 52-190-01	Description MGMT FEES 2Q15		Amount 6,013.22		
			Subtotal	8,905.57	
LAUTERBACH & AMEN, LL	P	30048	08/28/15	415.00	Electronic
Account No.	Description		Amount		
52-170-03	INV#11847 07/15 ACC	CTG SVC	370.00		
52-170-03	INV#11847 07/15 PAY	ROLL	45.00		
			Subtotal	415.00	
			TOTAL	22,484.15	

Performance Summary

Net of Fees

Date Range 8/1/2015 - 8/31/2015

Client NameBarrington Hills Police
Pension Fund

Account Name Account Aggregate **Account Number**

Currency USD

Page 1 of 1

Portfolio Summary

Beginning Market Value	8,350,751.71
Beginning Accrued Interest	18,783.69
Additions	197,888.85
Withdrawals	-149,496.24
Period Realized Gains/Losses 3	-658.10
Period Unrealized Gains/Losses ²	-245,974.12
Interest Income	8,159.98
Dividend Income	0.00
Management Fees	0.00
Ending Market Value	8,160,672.09
Ending Accrued Interest	16,198.31
Total Gain after Management Fees	-241,057.61
Time Weighted Return %	-2.87
Benchmark Return %	-2.46
Average Annualized Return %	
Annualized Benchmark Return %	

1 Mo	3 Mo	YTD	1 Yr	3 Yr	5 Yr	Since Inception 12/31/2008
-2.87	-3.08	-0.47	0.56	4.48	4.40	4.53
-2.46	-2.54	-0.44	1.15	6.39	7.66	8.13
-0.41	-0.55	-0.03	-0.58	-1.91	-3.27	-3.61
	-2.87 -2.46	-2.87 -3.08 -2.46 -2.54	-2.87 -3.08 -0.47 -2.46 -2.54 -0.44	-2.87 -3.08 -0.47 0.56 -2.46 -2.54 -0.44 1.15	-2.87 -3.08 -0.47 0.56 4.48 -2.46 -2.54 -0.44 1.15 6.39	-2.87 -3.08 -0.47 0.56 4.48 4.40 -2.46 -2.54 -0.44 1.15 6.39 7.66

^{3.} Period Realized Gains/Losses--Realized Gains/Losses generated by all closing positions during the report period based on market value at the end of the day before the first date of the report. For purchases made during the report period, the realized gain/loss is based on cost basis of those purchases.



^{1.} Returns are annualized for periods greater than 1 year.

^{2.} Period Unrealized Gains/Losses--Unrealized Gains/Losses of all securities held in account(s) based on market values at the end of the day before the first date of the report. For purchases made during the report period, the unrealized gain/loss is based on cost basis of those purchases.

Performance Summary

Net of Fees	Date Range 8/1/2015 - 8/31/2015	Client Name Barrington Hills Police Pension Fund	Account Name ETF Global Equity	Account Number 12257340	Currency USD
Portfolio Summary					
Beginning Market Value	3,747,60	3.10			
Beginning Accrued Interest		0.00			
Additions	,	0.00			
Withdrawals		0.00			
Period Realized Gains/Losses 3	j	0.00			
Period Unrealized Gains/Losses ²	-235,67	4.83			
Interest Income)	0.00			
Dividend Income	,	0.00			
Management Fees	Ĩ	0.00			
Ending Market Value	3,511,920	3.27			
Ending Accrued Interest	<u>(</u>	0.00			
Total Gain after Management Fees	-235,674	4.83			
Time Weighted Return %	-	5.29			
Benchmark Return %	-(6.03			
Average Annualized Return %		Se			

Total Portfolio	1 Mo	3 Mo	YTD	1 Yr	3 Yr	5 Yr	Since Inception 1/31/2012
Time Weighted Return % 1	-6.29	-6.56	-2.24	-0.92	12.79	-	12.15
S&P 500 TR USD % '	-6.03	-5.92	-2.88	0.48	14.32		14.45
+/- Benchmark %	-0.26	-0.64	0.64	-1.40	-1.53		-2.30
65% R3K & 35% EAFE % ¹	-6.50	-6.78	-1.74	-2.38	12.54		12.11
+/- Benchmark %	0.21	0.22	-0.50	1.47	0.25	Part	0.04
80% R3K & 20% EAFE (net) % 1	-6.30	-6.47	-2.11	-1.21	13.45	(*)	13.11
+/- Benchmark %	0.01	-0.08	-0.13	0.29	-0.65	S#3	-0.97

^{1.} Returns are annualized for periods greater than 1 year.

Annualized Benchmark Return %

^{3.} Period Realized Gains/Losses—Realized Gains/Losses generated by all closing positions during the report period based on market value at the end of the day before the first date of the report. For purchases made during the report period, the realized gain/loss is based on cost basis of those purchases.



Period Unrealized Gains/Losses--Unrealized Gains/Losses of all securities held in account(s) based on market values at the end of the day before the first date of the report. For purchases made during the report period, the unrealized gain/loss is based on cost basis of those purchases.

Performance Summary

Gross of Fees

Date Range 8/1/2015 - 8/31/2015 Client Name Barrington Hills Police Pension Fund Account Name Fixed Income Account Number 74698825 Currency USD

Portfolio Summary

Beginning Market Value	4,362,807.86
Beginning Accrued Interest	18,783.69
Additions	115,000.00
Withdrawals	0.00
Period Realized Gains/Losses 3	-658.10
Period Unrealized Gains/Losses ²	-10,299.28
Interest Income	8,153.29
Dividend Income	0.00
Management Fees	0.00
Ending Market Value	4,475,003.77
Ending Accrued Interest	16,198.31
Total Gain before Management Fees	-5,389.47
Time Weighted Return %	-0.13
Benchmark Return %	0.07
Average Annualized Return %	-
Annualized Benchmark Return %	

Total Portfolio	1 Mo	3 Мо	YTD	1 Yr	3 Yr	5 Yr	Since Inception 12/31/2008
Time Weighted Return % 1	-0.13	-0.27	0.87	1.68	0.84	1.92	2.63
Barclays US Agency Interm TR USD % 1	0.07	0.16	1.23	1.77	0.99	1.56	2.14
+/- Benchmark %	-0,20	-0.43	-0.37	-0.09	-0.15	0.36	0.50
Barclays US Govt/Credit Interm TR USD % 1	-0,08	-0.33	1.09	1.47	1.30	2.38	3.55
+/- Benchmark %	-0.04	0.05	-0.22	0.21	-0.46	-0.46	-0.92
Barclays US Agg Interm TR USD % 1	-0.03	-0.24	1.07	1.88	1.51	2.60	3.89
+/- Benchmark %	-0.10	-0.03	-0.20	-0.20	-0.67	-0.68	-1.26

^{1.} Returns are annualized for periods greater than 1 year.

^{3.} Period Realized Gains/Losses-Realized Gains/Losses generated by all closing positions during the report period based on market value at the end of the day before the first date of the report. For purchases made during the report period, the realized gain/loss is based on cost basis of those purchases.



^{2.} Period Unrealized Gains/Losses--Unrealized Gains/Losses of all securities held in account(s) based on market values at the end of the day before the first date of the report, For purchases made during the report period, the unrealized gain/loss is based on cost basis of those purchases.