Barrington Hills Police Pension Fund

Monthly Financial Report

For the Month Ended February 28, 2014

> Prepared by: Lauterbach & Amen, LLP

Barrington Hills Police Pension Fund

Table of Contents

	Page
Accountant's Compilation Report	1-1
Financial Statements	
Statement of Net Position - Modified Cash Basis	2 -1
Statement of Changes in Net Position - Modified Cash Basis	2-2
Other Supplementary Information	
Cash and Investments - Pie Chart	3-1
Cash Analysis Report	4-x
Cash Analysis Report - Graph	5-1
Revenue Report	6-x
Expenses - Bar Chart	7-1
Expense Report	8-x
Member Contribution Report	9-x
Payroll Journal	1 0- x
Quarterly Vendor Check Report	11 -x

Accountant's Compilation Report

27W457 WARRENVILLE ROAD - WARRENVILLE, ILLINOIS 60555-3902



CERTIFIED PUBLIC ACCOUNTANTS

PHONE (630) 393-1483 / FAX (630) 393-2516

March 14, 2014

Members of the Pension Board of Trustees Barrington Hills Police Pension Fund Barrington Hills, IL 60010-5102

We have compiled the accompanying modified cash basis statement of net position of the Barrington Hills Police Pension Fund as of February 28, 2014 and the related modified cash basis statement of changes in net position for the two months then ended, and the accompanying other supplementary information as referred to in the table of contents. We have not audited or reviewed the accompanying financial statements and other supplementary information and, accordingly, do not express an opinion or provide any assurance about whether the financial statements and other supplementary information are in accordance with the modified cash basis of accounting.

Management is responsible for the preparation and fair presentation of the financial statements and other supplementary information in accordance with the modified cash basis of accounting and for designing, implementing, and maintaining internal controls relevant to the preparation and fair presentation of the financial statements and other supplementary information.

Our responsibility is to conduct the compilation in accordance with Statements for Standards and Review Services issued by the American Institute of Certified Public Accountants. The objective of a compilation is to assist the management in presenting financial information in the form of financial statements and other supplementary information without undertaking to obtain or provide any assurance that there are no material modifications that should be made to the financial statements and other supplementary information.

Management has elected to omit substantially all of the disclosures, Management Discussion and Analysis (MD&A), and Required Supplementary Information (RSI) required by the modified cash basis of accounting. If the omitted disclosures were included in the financial statements and other supplementary information, they might influence the user's conclusions about the Pension Fund's assets, liabilities, fund balance, revenues and expenses. Accordingly, these financial statements and other supplementary information are not designed for those who are not informed about such matters.

We are not independent with respect to the Barrington Hills Police Pension Fund.

Respectfully Submitted,

Lawterbach & amen, LLP

LAUTERBACH & AMEN, LLP

Financial Statements

Barrington Hills Police Pension Fund Statement of Net Position - Modified Cash Basis As of February 28, 2014

Assets

Cash and Cash Equivalents	\$ 133,104.42
Investments, at Fair Value	
Money Market Mutual Funds	490,744.64
Fixed Income	3,638,393.17
Mutual Funds	2,956,660.42
Total Cash and Investments	7,218,902.65
Accrued Interest	25,446.71
Prepaids	1,927.50
Total Assets	7,246,276.86
Liabilities	
Expenses Due/Unpaid	12,306.66
Total Liabilities	12,306.66
Net Position Held in Trust for Pension Benefits	7,233,970.20

See Accountants' Compilation Report

Barrington Hills Police Pension Fund Statement of Changes in Net Position - Modified Cash Basis For the Two Months Ended February 28, 2014

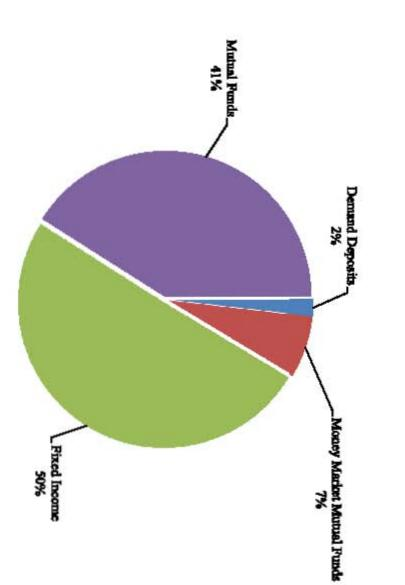
Additions

Contributions - Employer	\$ 8,710.23
Contributions - Employee	 30,260.43
Total Contributions	 38,970.66
Investment Income	
Interest and Dividends Earned	15,823.87
Net Change in Fair Value	 88,703.09
Total Investment Income	 104,526.96
Less: Investment Expense	 (4,946.66)
Net Investment Income	 99,580.30
Total Additions	 138,550.96
Deductions	
Administration	6,589.35
Benefits and Refunds	
Benefits	40,375.78
Refunds	 0.00
Total Deductions	 46,965.13
Change in Position	91,585.83
Net Position Held in Trust for Pension Benefits Beginning of Year	 7,142,384.37
End of Period	 7,233,970.20

See Accountants' Compilation Report

Other Supplementary Information

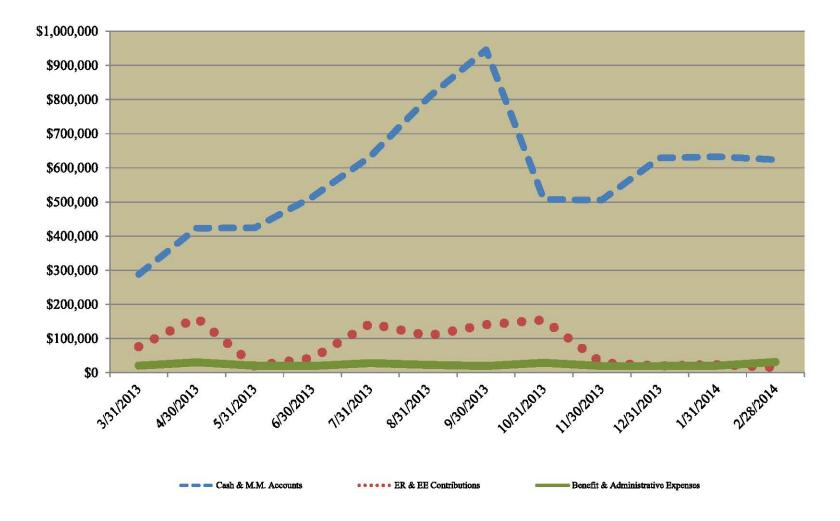
Barrington Hills Police Pension Fund Cash and Investments



Barrington Hills Police Pension Fund Cash Analysis Report For the Twelve Periods Ending February 28, 2014

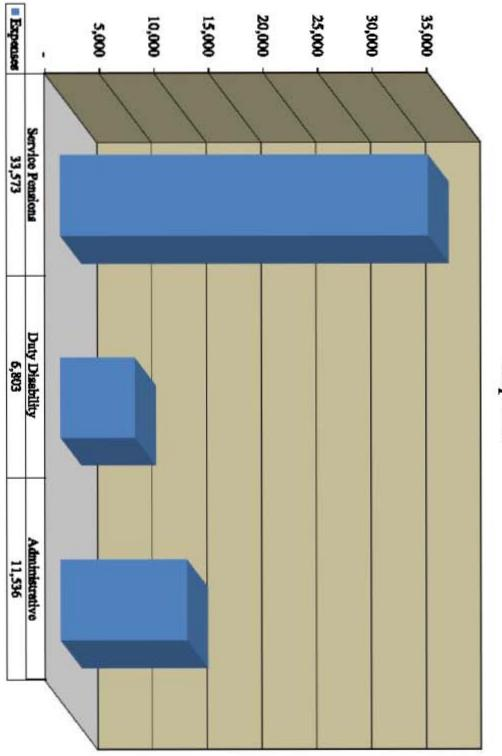
Financial Institutions	3/31/13 <u>Balance</u>	4/30/13 <u>Balance</u>	5/31/13 <u>Balance</u>	6/30/13 <u>Balance</u>	7/31/13 <u>Balance</u>	8/31/13 <u>Balance</u>	9/30/13 <u>Balance</u>	10/31/13 <u>Balance</u>	11/30/13 <u>Balance</u>	12/31/13 Balance	1/31/14 <u>Balance</u>	2/28/14 <u>Balance</u>
CK - Harris Bank #321-494-7	9,810	9,810	8,812	10,000	1,504	10,000	10,000	366	10,000	10,000	9,550	10,000
CK - Illinois Funds #151600003	17/2	290,266	121,239	114,370	266,753	203,319	239,233	114,380	239,258	128,733	123,358	115,252
CK - Illinois Funds Reconciling Item	68,388	7,206	7,008	35,493	7,359	7,310	7,310	146,896	21,367	7,310	15,865	7,853
	177,079	307,282	137,059	159,863	275,616	220,629	256,542	261,642	270,624	146,043	148,773	133,104
MM - Charles Schwab #7469-8825		75,696	248,169	313,656	315,604	463,786	565,659	198,659	201,684	426,157	427,149	434,377
MM - Charles Schwab #1225-7340	37,366	40,476	38,866	40,738	41,281	120,450	123,616	47,402	33,189	56,603	56,603	56,368
	110,590	116,172	287,035	354,394	356,885	584,237	689,274	246,061	234,873	482,760	483,752	490,745
Totals	287,669	423,454	424,095	514,257	632,501	804,865	945,817	_507,702_	505,498	628,802	632,525	623,849
Contributions												
Current Tax - Village	62,357	146,389	6,454	27,786	116,678	93,476	125,992	139,586	14,057	5,496	8,361	349
Contributions - Current Year	14,223	14,511	14,016	14,714	27,269	14,620	14,620	14,843	14,620	14,620	15,055	15,206
	76,580	160,900	20,470	42,500	143,946	108,096	140,611	154,429	28,677	20,115	23,416	15,555
Expenses												
Benefits	19,699	19,699	19,699	19,699	19,699	19,699	19,699	19,699	19,699	19,699	20,188	20,188
Refunds/Transfers of Service	-	-		2.41	(-)	2,606	-			5. 197	- 12	19122
Administration	975	11,005	998	2 0 2	8,496	780	-	9,634		-	499	11,037
	20,674	30,704	20,697	19,699	28,195	23,085	19,699	29,333	19,699	19,699	20,687	31,225
Total Contributions less Expenses	55,906	130,196	(227)	22,802	115,752	85,011	120,912	125,096	8,978	416	2,728	(15,670)

Barrington Hills Police Pension Fund Cash Analysis Summary



Barrington Hills Police Pension Fund Revenue Report as of February 28, 2014

	Received <u>this Month</u>	Received <u>this Year</u>
Revenues		
Municipal and Member Contributions		
Municipal Contributions		
41-210-00 - Current Tax - Village	349.03	8,710.23
		8,710.23
Member Contributions		
41-410-00 - Contributions - Current Year	15,205.90	30,260.43
	15,205.90	30,260.43
Total Municipal and Member Contributions	15,554.93	38,970.66
Investment Income		
Interest and Dividends		
43-103-01 - CK - Illinois Funds #1-516-0000-5798	1.14	2.71
43-252-01 - Fixed Income - Schwab #7469-8825	6,584.88	6,938.05
43-550-01 - Equity - Schwab #7469-8825	1,012.38	1,961.23
	7,598.40	8,901.99
Gains and Losses		
44-252-01 - GL - Fixed Income - Schwab #7469-8825	8,671.07	47,489.63
44-550-01 - GL - Equity - Schwab #7469-8825 44-550-03 - GL - Equity - Schwab #1225-7340	2,013.46	10,219.64
44-550-05 - GL - Equity - Schwab #1225-7540	<u> </u>	<u>30,993.82</u> 88,703.09
Other Income		00,703.03
45-200-00 - Accrued Interest	343.76	6,921.88
49-000-01 - Other Income	0.00	0.00
	343.76	6,921.88
Total Investment Income	131,259.55	104,526.96
		101,020.00
Total Revenues	146,814.48	143,497.62



Barrington Hills Police Pension Fund Expenses

Barrington Hills Police Pension Fund Expense Report as of February 28, 2014

	Expended <u>this Month</u>	Expended <u>this Year</u>
Expenses		
Pensions and Benefits		
51-020-00 - Service Pensions	16,786.55	33,573.10
51-030-00 - Non-Duty Disability Pensions	0.00	0.00
51-040-00 - Duty Disability Pensions	3,401.34	6,802.68
51-050-00 - Occupational Disease Pensions	0.00	0.00
51-060-00 - Surviving Spouse Pensions	0.00	0.00
51-070-00 - Children's Pensions	0.00	0.00
51-080-00 - Parent's Pensions	0.00	0.00
51-090-00 - Handicapped Annuitant Pensions	0.00	0.00
51-100-00 - Refund of Contributions	0.00	0.00
51-110-00 - Transfers to Other Pensions	0.00	0.00
	20,187.89	40,375.78
Administrative		
Professional Services		
52-170-03 - Accounting & Bookkeeping Services	390.00	390.00
52-170-05 - Legal Services	4,275.00	4,275.00
	4,665.00	4,665.00
Investment		
52-190-01 - Investment Manager/Advisor Fees	4,946.66	4,946.66
	4,946.66	4,946.66
Other Expense		
52-290-25 - Conference/Seminar Fees	650.00	850.00
52-290-26 - Association Dues	775.00	1,025.00
52-290-30 - Supplies Expense	0.00	49.35
	1,425.00	1,924.35
Total Administrative	11,036.66	11,536.01
Total Expenses	31,224.55	<u>51,911.79</u>

Name	Thru Prior Fiscal Year	Current Fiscal Year	Service Purchase	Refunds	Total Contributions
Baird, Brian D.	\$ 77,813.05	1,449.52	0.00	0.00	79,262.57
Borck, Todd M.	90,837.92	1,657.44	0.00	0.00	92,495.36
Caputo, Dominic V.	110,454.95	1,449.52	0.00	0.00	111,904.47
Colditz, Joseph S.	103,964.75	1,773.88	0.00	0.00	105,738.63
Currie, Jason D.	29,066.51	1,449.52	0.00	0.00	30,516.03
Deutschle, Gary	58,002.57	1,499.07	0.00	0.00	59,501.64
Hammelmann, Gary A.	113,209.58	1,449.52	0.00	0.00	114,659.10
Hensler, Jeremy J.	62,553.21	1,449.52	0.00	0.00	64,002.73
Johnson, Mark E.	47,198.93	1,449.52	0.00	0.00	48,648.45
Kann, David M.	91,407.85	1,657.44	0.00	0.00	93,065.29
Klasen, Catherine A.	38,604.14	1,446.80	0.00	0.00	40,050.94
McKinney, Patrick J.	62,790.34	1,449.52	0.00	0.00	64,239.86
Murphy, Michael N.	153,841.82	2,408.12	0.00	0.00	156,249.94
Parada, Sabas	54,615.65	1,449.52	0.00	0.00	56,065.17
Riedel, Ronald W.	98,558.30	1,657.44	0.00	0.00	100,215.74
Ruffin, Ronald L.	60,776.20	1,449.52	0.00	0.00	62,225.72
Semelsberger, Richard W.	125,404.92	1,891.16	0.00	0.00	127,296.08
Stokes, Eric E.	90,463.58	1,449.52	0.00	0.00	91,913.10
Underwood, Curt A.	106,254.43	1,773.88	0.00	0.00	108,028.31
Total	1,575,818.70	30,260.43	0.00	0.00	1,606,079.13

Barrington Hills Police Pension Fund Member Contribution Report As of Month Ended February 28, 2014

All checkbooks

February 2014

Barrington Hills Police Pension Fund Payroll Journal

BARHILLSPOL

Page 1

Pay Description	Amount	Withholdings	Amount	Deduction Desc.	Amount	
10050 - ALEXANDER FI	RNANDEZ Che	ck #10523 02/28/14				
Duty Disability-NT	3,401.34			Direct Deposit	3,401.34	
TOTALS	3,401.34		0.00		3,401.34	
	-,			NET PAY:	0.00	
10150 - MICHAEL B. GA	LLAGHER Che	ck #10524 02/28/14				
Retirement (Service)	5,439.64	Federal W/H	934.70	Direct Deposit	4,504.94	
TOTALS	5,439.64		934.70	BLESPICE STREET	4,504.94	
				NET PAY:	0.00	
10250 - TERRY L. PRIN	NER Check #105	25 02/28/14				
Retirement (Service)	5,049.40	Federal W/H	526.79	Direct Deposit	4,522.61	
TOTALS	5,049.40		526.79	_	4,522.61	
	Toon of organizations y			NET PAY:	0.00	
10300 - ALFRED W. SCH	HULD Check #10	526 02/28/14				
Retirement (Service)	6,297.51	Federal W/H	863.38	Direct Deposit	5,434.13	
TOTALS	6,297.51		863.38	nengenselenden og nære jelder 🖌 og særen 1920-194	5,434.13	
	a.			NET PAY:	0.00	

All checkbooks

February 2014

Barrington Hills Police Pension Fund Payroll Journal

BARHILLSPOL

Page 2

Pay Description	Amount	Withholdings	Amount	Deduction Desc.	Amount	,
Company Totals Numb	er of Checks: 4					
Duty Disability-NT	3,401.34	Federal W/H	2,324.87	Direct Deposit	17,863.02	
Retirement (Service)	16,786.55 20,187.89		2,324.87		17,863.02	
IVIALD	20,107.07		2,524,67	NET PAY:	0.00	

All Checkbooks

12/01/13-02/28/14

Barrington Hills Police Pension Fund Vendor Checks Report

BARHILLSPOL

Page 1

Vendor Name	Chk. No.	Check Date	Amount	
NCPERS TODD BORCK *	30023 30024	01/30/14 01/30/14 Subtotal	250.00 200.00 450.00	
DELUXE BUSINESS SYSTEMS	50000	01/31/14	49.35	
IPPFA ROBBINS SCHWARTZ NICHOLAS LIFTON WALL & ASSOCIATES	70027 70028 70029	02/04/14 02/04/14 02/04/14 Subtotal	775.00 4,275.00 4,946.66 9,996.66	Electronic Electronic Electronic
NIU	30025	02/05/14	200.00	
IPPFA	7003 1	02/07/14	450.00	Electronic
LAUTERBACH & AMEN, LLP	70030	02/10/14	390.00	Electronic
		TOTAL	11,536.01	